


### HARTLANDESTATES

TOWNHOUSES






Fine living and prime location both stand eternally transformed.

Sobha Hartland is an eight million square feet freehold community of lavish villas, townhouses and apartments in Mohamed bin Rashid Al Maktoum City. Boasting more luxurious space, innovative designs and signature Sobha quality, your home will transcend all expectations.

Surrounded by 2.4 million square feet of greenery and set along the Dubai Water Canal, Sobha Hartland will provide you with natural panoramic views, world-class amenities and the finest destinations just minutes away. Experience bespoke living in the center of all the excitement.







There's quite possibly no other townhouse community with such a coveted address. Set alongside the Dubai Water Canal and the new Dubai Metro line, Sobha Hartland also has the most iconic neighbors in the city.


Just three kilometers away are Burj Khalifa, Dubai Mall, DIFC, Meydan Racecourse, District One 8.4 cycling and running track, Dubai Equestrian Centre, Dubai Country Club, Ras Al Khor Wildlife Sanctuary and the world's longest indoor ski slope. And with multiple route options and access in and out of Sobha Hartland, it's easy to reach your desired destination wherever that may be.

8//HARTLAND TOWNHOUSES // 9

In the townhouse community at Sobha Hartland, your home is gloriously spread across 3 floors and more than 3300 square feet. Each of the four large bedrooms on the first and second floors provide a private haven from the rest of the rooms. And with each home diagonally arranged from its neighbor, you will indulge in extra privacy both indoors and outdoors.



10 // HARTLAND TOWNHOUSES // 11



12 // HARTLAND TOWNHOUSES // 13



Outside your townhouse you will discover the most scenic views and marvelous settings. With colorful gardens and lush parks sprawled over 30% of the community, it is only natural to feel at one with nature. Whether it's a family picnic, a morning jog, or just an evening stroll, everything you do will have a picturesque backdrop.

14 // HARTLAND TOWNHOUSES // 15



Your home will be tranquilly set in small clusters within the larger townhouse community. These tight-knit neighborhoods are each separated by lush greenery and include private road access. Whether you choose the surrounding greenery of a corner unit or the intimacy of a middle unit, you will revel in both the privacy and belonging you desire.

16 // HARTLAND TOWNHOUSES HARTLAND TOWNHOUSES // 17

Just a short stroll away are world-class facilities including two international schools, nurseries, healthcare facilities, swimming pools, tennis courts, yoga centres, gyms, playgrounds and parks. And your favorite shopping, leisure and dining destinations will also be right next door at Hartland Boulevard, Hartland Square, Hartland Hotels & Spa and Walk - all conveniently within Sobha Hartland.

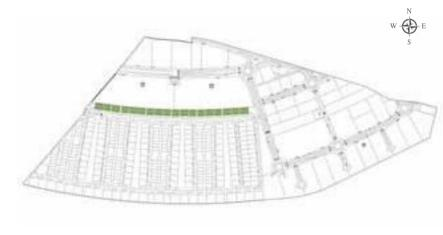
18 // HARTLAND TOWNHOUSES HARTLAND TOWNHOUSES // 19

# GARDEN SIT OUT 5.9M x 1,45M FAMILY / LIVING 6.0M x 4.0M 3.8M x 3.35M 1.65M x 1.5M GAPACITY 4 MAID'S TOOLET 2.35M x 1.4M MAID'S ROOM KITCHEN 2.05M x 4.2M ENTRANCE

Ground Floor

## FLOOR PLANS THREE LEVELS OF LAVISH SPACE

Type	Unit Count	Suite	Balcony	Total
		Sq.ft	Sq.ft	Sq.ft
4 Bedroom	n 81	3 022 4	284 06	3 306 46



LocationPlan





First Floor Second Floor

The artist renderings and visualisations contained in this brochure are provided for illustrative and marketing purposes only. While the information provided is believed to be accurate and reliable at the time of printing, only the information contained in a final sale and purchase agreement will have any legal effect. Area are approximate and subject to change based on the design development & statutory approvals.

20//HARTLAND TOWNHOUSES // 21



#### <u>CONTACT US</u> +971 50 10 4 7682

Email Us info@realestateatauxilim.com

For More Info.. https://realestateatauxilium.com

### **ADDRESS**

Office 1021, 10<sup>th</sup> Floor, Aspin Commercial Tower, Sheikh Zayed Road, Dubai UAE